BESTIR



The best decision if you are looking for a compact machine that delivers big on quality

Its sleek and streamlined design optimises space, fitting seamlessly into any workplace or small retail environment – a choice of 3 operator modes allows for varying levels of beverage customisation directly from the 7-inch intuitive touch screen. Beyond its stylish design, the BM30/40 stands out for its exceptional beverages and ease of operation making cleaning and maintenance effortless.



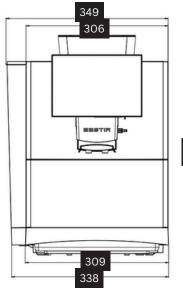


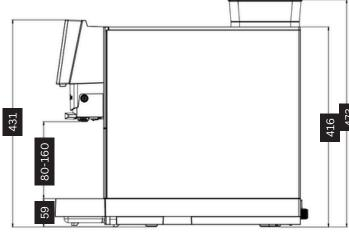
- Hopper Capacity 550g
- Screen Size 7"
- Tank (4L) / BM40 plumbed option
- Black
- Power 1.4kW
- Drip tray manual only

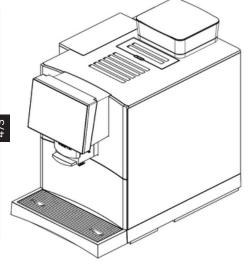




Specification	BM30 & BM40
Recommended Daily Output	40+ Cups per day
Recommended Max Cup Size	12oz
Bean Hopper Capacity	550g
Decaf Function	Via grounds chute
Water Tank Capacity	4L
Milk Supply	Via external cooler or bottle
Power Connection	230v / 1500w
Dimensions (DxWxH)	526 x 349 x 473mm
Net Weight	17kg
Beverages	Espresso, Double Espresso, Americano, Cafe Creme, Cortado, Macchiato, Cafe Latte. Cappuccino, Flat White, Hot Milk, Hot Milk Foam, Hot Water
Screen Size	7 inch colour
Espresso Brewer Capacity	Up to 14g
Drip Tray Capacity	1.6L
Grounds Waste Container Capacity	35 portions
Coffee Outlet (Height)	Adjustable 80mm -150mm
Thermoblock Quantity	Dual
Water Supply	Internal tank (Fixed supply BM40)







C2 COOLER D291xW241xH361mm



Options	
Colour Options	Black
Built in Water Filter	Optional
Mains Water	BM40 only
Mains Drainage	Optional
Knock Through Grounds	Not Available
Accessories	Capacity
C2 Milk Cooler	2L

